

Sustainability at the heart of the future

DELIVERING GROUP SUSTAINABILITY OBJECTIVES

INVESTOR MEETING

Fabienne Lecorvaisier & Ashutosh Misra



Our Corporate Sustainability Report



URD
Published March 7, 2022



Vigilance Plan
Published March 24, 2022



Annual Report
Published March 25, 2022



Sustainability Report
Published April 7, 2022



Sustainability Strategy



2021 Performance



Illustrations of Progress

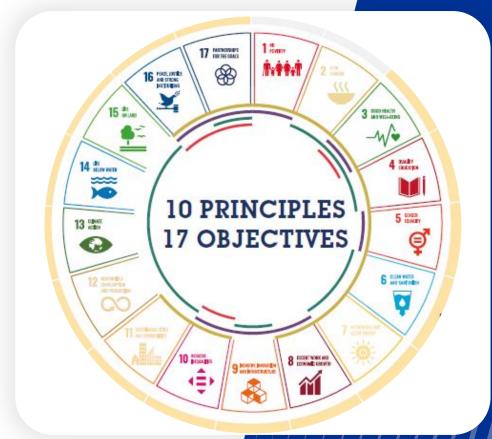


01

Our Sustainability Strategy

ESG: stakes, policies and commitments

- Environmental, Societal and Governance stakes identified, with risks and opportunities detailed
- Strong and clear statement of AL's responsibilities and commitments to act on Sustainability topics
- Reinforces AL's strong ESG leadership in the Industrial Gas sector
- Aligned with the Sustainable
 Development Goals established by the United Nations



/ / Our Sustainability Ambition is embedded in our New Strategic Plan

Sustainability Ambition
March 2021



Group's New Strategic Plan March 2022



A Acting for a low-carbon society



C Acting for Health



Acting as a Trusted Partner



ADVANCE





Decarbonizing the planet

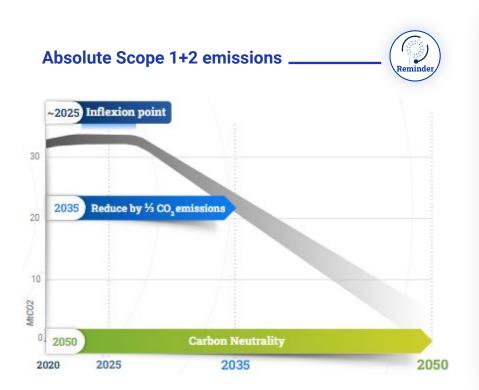


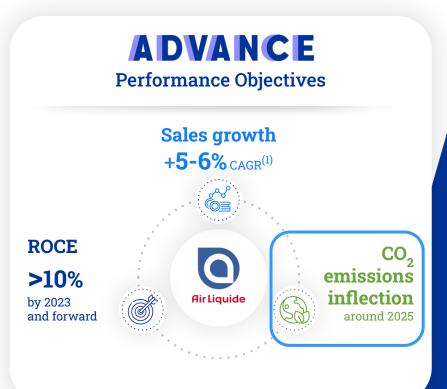
Unlocking progress via technologies



Acting for all

/ / Ambitious Path towards Carbon Neutrality, starting with 2025 Inflexion Point





Subject to favorable long-term policy and regulatory frameworks, and availability of new low-carbon energy infrastructure. (1) Group comparable growth 2021-2025 CAGR



02

2021 Performance

A recognized Extra Financial Performance - 2021 Ratings



Air Liquide remained a **Level A leader**, scoring an **A-** on Climate and Water performance.



Air Liquide earned a place on the CDP Suppliers
Engagement Rating Leadership Board.



Air Liquide has maintained its **A grade**, ranking in the **top 22%** of companies on CSR



For the 5th consecutive year, Air Liquide has won a Gold Ecovadis Sustainability medal.



Recognized as "ESG Industry Leader Top Rated", Air Liquide has received a "low risk" rating.



Top quartile of most leading extra-financial rating agencies



With a C+ rating, Air Liquide ranks in the top 10% of companies in the running, earning ISS "Prime" Status.



FTSE4Good

Air Liquide remains a constituent of the FTSE4Good Index Series for 2022.



Awarded a score of **61/100**, Air Liquide ranks in the **top 10**%.

S&P Dow Jones Indices

A Division of S&PGlobal

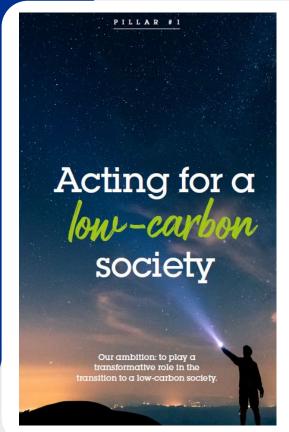
In 2021, Air Liquide provided enhanced disclosure on various ESG topics in the S&P Global CSA questionnaire for the first time.



2021 Key ESG Performance Indicators

		Objectives and KPIs	2021 Results	
ACT FOR A low-carbon	n >	By 2035, a 33% reduction in Scope 1 & 2 emissions vs. 2020	< +1%	KPI LC.1
society		By 2025, a 30% reduction Carbon Intensity vs. 2015	-24 %	KPI LC.2
ACT FOR	>	In mature economies, improve quality of life of chronic patients at home	38 % Patients with Personalized Care	КРІ Н.1
Health		In LMICs, facilitate access to oxygen	1, 032, 000 people	KPI H.2
ACT AS A Trusted	>	35% women among Manager & Professional population by 2025	31 %	KPI T.1
Partner		100% of employees with common care coverage package by 2025	34%	KPI T.2











/ 2021 CO₂ Emissions Profile by Scopes

TOTAL EMISSIONS

Scope 3: 22.2 Mt

Scope 2: 20.8 Mt

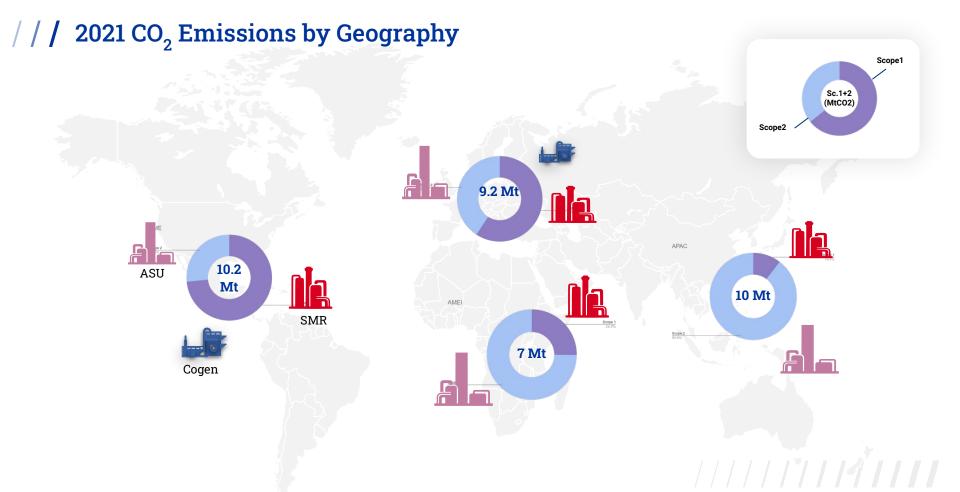
Scope 1: 15.5 Mt

AVOIDED EMISSIONS

15.1 Mt

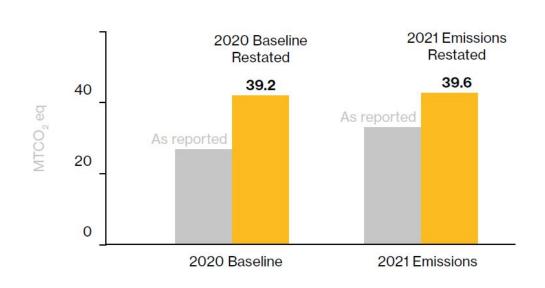
Avoid emissions from end-uses (b): 64.2 Mt

Avoid emissions from efficiencies and clients' applications





// KPI LC.1 : Absolute emissions reduction



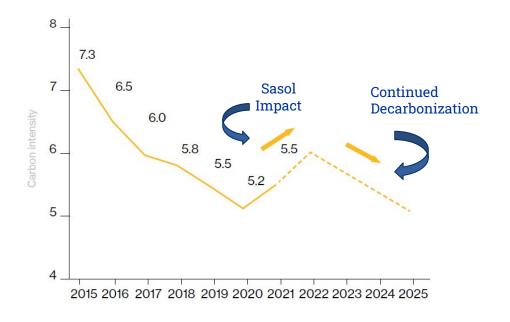




⁽a) 2020 baseline restated to include 2020 emissions from new units acquired from customers, in particular emissions from the new units acquired from Sasol

⁽b) 2021 emissions restated to include the emissions from newly acquired units for a full 12 month period, in order to provide a figure comparable to the restated baseline.

KPI LC.2: Carbon intensity reduction



> Carbon intensity: On track to reach 2025 target (-30% vs. 2015)



Path toward climate objectives: key milestones achieved in 2021



CO₂ emissions reporting

- New tool to report CO₂ Emissions & other industrial KPIs at the site level
- Consolidation of Emissions at country level, by Hub and at the Group level
- Revision of investment decision process to integrate CO₂ emissions trajectory



CO₂ Emission Management

- Yearly Carbon Budget allocated to Hubs and countries
- Follow up of the impact of each new project on the global 5 year trajectory
- A dedicated governance in place, fostering regular reviews at top management and Board level

// Numerous Decarbonization Initiatives already Launched (Examples)

Becancour ** electrolyser 27,000 tons of CO₂ avoided / year

Normandy Basin decarbonization In partnership with ~ Target up to 3m tons of CO2 emission reduction /year by 2030

Taking actions on

Our ASSETS — Scope 1&2 **Our CUSTOMERS Our ECOSYSTEMS**

Scope 3

Several PPAs already signed in Europe









Developing the Kairos@C project (CCS) in Antwerp In partnership with We create chemistry Target 14.2m tons of CO₂ avoidance in the 1st 10 years Subsidy granted from E.U. **INNOVATION FUND**

Low carbon ASU for Shagang Steel Target capacity of 3,800 tons /day of Oxygen

Building the largest biomethane production unit in the world in Illinois Target capacity of 380 GWh/year in 2024







Takeover of ASUs with decarbonization objectives through PPA & efficiencies Target 30-40% CO₂ reduction over 10 years

First Fundings secured, kick-starting transition in key basins in EU



Innovation Fund

One of the world's largest funding programmes for the demonstration of innovative low-carbon technologies

Project	Companies	Location	Description
Kairos @ C	AL, BASF	Antwerp, BE	Crossborder CCS value chain and kick-start the Antwerp@C project, which is developing a multi-modal transport infrastructure for CO2 in the port of Antwerp.
K6	AL, Eqiom	Dunkirk, FR	reduce CO2 emissions through implementation of a range of technological initiatives and innovations at the Lumbres cement plant, in particular with oxyfuel and CCS





Other Funding

Project	Companies	Location	Description
Normand'Hy	AL , Total Energies	Port-Jérôme, FR	200 MW electrolyzer for renewable H2 production for industry and mobility
Trailblazer	AL	Oberhausen, GER	30 MW PEM electrolyzer for renewable H2 production for industry and mobility
Porthos	AL, Exxon, Shell, AP	Rotterdam, NL	CCS value chain to decarbonize the Rotterdam industrial area

On-boarding the organization

Raising awareness & Training employees

Employee on-boarding

- 50 local events (town hall, etc) organized to support the Group' Sustainability objectives announcement, gathering 22 000 employees
- Regular use of dedicated channels (Sustainability intranet, Google Currents, Air Liquide University platform...)

Focused training programs

- Air Liquide University campus "Nutshell" sessions: 2065 attendees
- "How To" sessions: 918 attendees
- Embedded into WBLs Trainings

Deploying in the organization

Climate Champions



- Guarantor of decarbonization roadmap at local level
- Main PoC for all Climate topics
- Monitoring KPIs, rolling out projects and reporting progress

Sustainability Ambassadors

- Network of > 450 volunteers
- Implementing action at local level, raising awareness and sharing best practices





Water Management & Biodiversity: Moving ahead



Detailed water withdrawal and consumption footprint

Enhanced Disclosure of Water related risks

Water management Objectives

- Objective 1: For high water use operations in high water stress areas, to have a documented water management plan that addresses water withdrawal / usage risk, by 2025.
- Objective 2: For all operations, to implement a global standard at the Group level, beyond established existing processes and procedures which ensure that discharged water quality meets or exceeds the applicable local criteria



Assessment on biodiversity related risks

- (1) Access to Natural Resources
- (2) Impact on Natural resources

Mapping of Air Liquide assets in Key Biodiversity Areas

Focus on 2 business areas

- Seppic
- Biomethane

Announcement of biodiversity awareness initiative across the Group.

Sustainable finance





Align funding strategy with sustainability strategy and objectives



Contribute to the development of Sustainable Finance

> Successful issuance of a 500 M€ Green Bond on May 19th, 2021





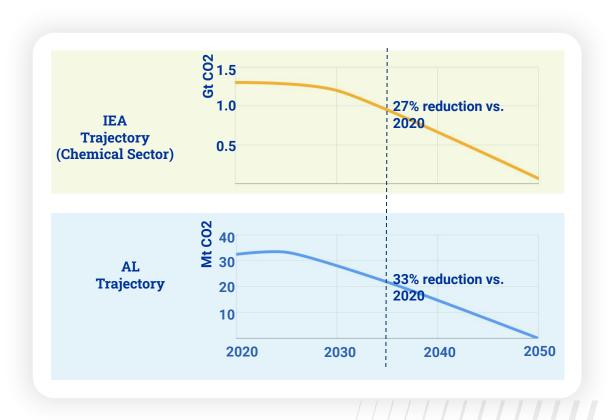
First reporting in URD

~ 20 eligible activities 2.45 bn€ (10.5% of consolidated revenues) 89.5% of total consolidated sales not-eligible, include in particular the production of oxygen, medical gases, home healthcare, .. as they have zero direct CO2 emissions

// Trajectory alignment



- No SDA for chemical sector yet
- Engagement with SBTi and other Parties to harmonize approach for chemical / industrial gas companies
- AL committed to SBTi (2019), targets submitted for validation November 2021













KPI H.1 Improve quality of life for chronic patients in mature economies

SCOPE

- Implementation of personalized care plans adapted to patients.
- 2 levels of personalized care plans:
 - L1 Compliance-driven model
 - L2 Outcomes-driven model

2021 ACHIEVEMENTS

- Established governance and network of 28 HC ESG Ambassadors
- Validated reporting, methodology and tools
- 38 % of patients have a personalized care plan

Example

PIMA (launched in 2019), the first individualized program for managing adherence of sleep apnea patients contributes to increase the patient's empowerment and improve the adherence and quality of life.

awarded by the

ValueBased | Center HealthCare | Europe



KPI H.2 Facilitate access to Oxygen in LMICs*

SCOPE

- Equipping primary care facilities in villages with oxygen, and bringing our expertise to support local communities.
- Expanding partnerships with NGOs.

2021 ACHIEVEMENTS

- ~ 1 million population facilitated with access to oxygen
- 2 new "Access Oxygen" models are being tested:
 - VitalAire-Unjani agreement in South Africa to deploy Access Oxygen across rural clinics (July 2021).
- QUALITY AFFOR PRIVATE HEALTI
- Pilot-project in Senegal for Unicef's "Sprint" child-pneumonia project; AL Senegal equipped
 60 health centers with oxygen solutions in H1 2021.



unicef 🚱

Example _

Oxygen service for rural health clinics, based on measured outcomes, a reliable supply of oxygen and the training of customer staff.









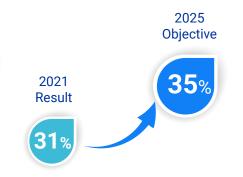




KPI T.1 and T.2 Diversity & Employee Wellbeing



Diversity, a source of performance



of women among managers & professionals by 2025



Wellbeing beyond the workplace



of employees under a common basis of care coverage by 2025



Safety

One ambition: **zero accident**



Relationship with Stakeholders - Public Sphere

Public Affairs Charter

- Public Affairs Charter published
- **Governs** the Group's interactions with public authorities at all levels
- Structured as
 - Principles of Action,
 - Our Organization,
 - Ethics & Transparency
 - Our contribution to Climate change mitigation

Trust as the basis to build Best-in-Class Governance



Board & Shareholders

A diversified and independent Board



Promote a responsible dialogue with our business stakeholders

> Expansion of (ETHICALL) platform to external stakeholders

Launch of an **updated Code of Conduct**, taking into account the latest regulatory developments, best practices and our risk mapping



Contribute to making a positive impact on society

- Several **hundreds of employees** involved
- More than 470 projects in around 52 countries for more than 100 years

/ / A commitment to our stakeholders and our planet

Sustainability Ambition
March 2021



Group's New Strategic Plan March 2022



A Acting for a low-carbon society



C Acting for Health



Acting as a Trusted Partner



Delivering financial performance

And beyond,

ADVANCE



Decarbonizing the planet




Unlocking progress via technologies



Acting for all

To learn

more...



Sustainability Report 2021



<u>Downloadable Reporting</u> <u>for Stakeholders</u>



2021 Universal Registration Document